Monitoring the Abuse of Open Proxies for Sending Spam

Klaus Steding-Jessen

jessen@cert.br

CERT.br – Computer Emergency Response Team Brazil
NIC.br – Network Information Center Brazil
CGI.br – Brazilian Internet Steering Committee





About CERT.br

Created in 1997 to receive, review and respond to computer security incident reports and activities related to networks connected to the Internet in Brazil.

- National focal point for reporting security incidents
- Establishes collaborative relationships with other entities
- Helps new CSIRTs to establish their activities
- Provides training in incident handling
- Provides statistics and best practices' documents
- Helps raise the security awareness in the country

http://www.cert.br/mission.html





Our Parent Organization: CGI.br

Among the diverse responsibilities of The Brazilian Internet Steering Committee – CGI.br, the main attributions are:

- to propose policies and procedures related to the regulation of the Internet activities
- to recommend standards for technical and operational procedures
- to establish strategic directives related to the use and development of Internet in Brazil
- to promote studies and technical standards for the network and services' security in the country
- to coordinate the allocation of Internet addresses (IPs) and the registration of domain names using <.br>
- to collect, organize and disseminate information on Internet services, including indicators and statistics



CGI.br Structure



- 01- Ministry of Science and Technology
- 02- Ministry of Communications
- 03- Presidential Cabinet
- 04- Ministry of Defense
- 05- Ministry of Development, Industry and Foreign Trade
- 06- Ministry of Planning, Budget and Management
- 07- National Telecommunications Agency
- 08- National Council of Scientific and Technological Development
- 09- National Forum of Estate Science and Technology Secretaries
- 10- Internet Expert

- 11- Internet Service Providers
- 12- Telecom Infrastructure Providers
- 13- Hardware and Software Industries
- 14- General Business Sector Users
- 15- Non-governamental Entity
- 16- Non-governamental Entity
- 17- Non-governamental Entity
- 18- Non-governamental Entity
- 19- Academia
- 20- Academia
- 21- Academia







Agenda

Motivation

The SpamPots Project
Open Proxy Abuse Scenario
Architecture
Honeypots
Server

Statistics

Future Work

References



Motivation

The Nature of the Problem

- Spam is a source of
 - malware/phishing
 - decrease in productivity
 - increase in infrastructure costs
- Congress and regulators
 - Are pressed by the general public to "do something about it"
 - Have several questionable law projects to consider
 - Don't have data that show the real spam scenario



Motivation (2)

Different Views, Different Data

- What we "hear"
 - Open proxies are not an issue anymore
 - Only botnets are used nowadays to send/relay spam
 - Brazil is a big "source" of spam

Our data

- Spam complaints related to open proxy abuse have increased in the past few years
- Scans for open proxies are always in the top 10 ports in our honeypots' network statistics http://www.honeypots-alliance.org.br/stats/





Motivation (3)

Still Lots of Questions

- How to convince business people of possible mitigation measures needs/effectiveness?
 - Port 25 management, e-mail reputation, etc.
- Who is abusing our infrastructure? And How?
- Do we have national metrics or only international?
- How can we gather data and generate metrics to help the formulation of policies and the understanding of the problem?

Need to better understand the problem and have more data about it



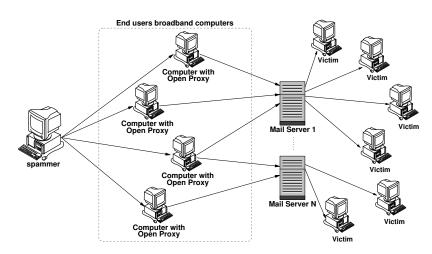


The SpamPots Project

- Supported by the CGI.br/NIC.br
 - as part of the Anti-spam Commission work
- Deployment of 10 low-interaction honeypots, emulating open proxy/relay services and capturing spam
- Installed on Brazilian ADSL/cable networks, for 15 months
 - 5 broadband providers, 1 home and 1 business connection each
- Measure the abuse of end-user machines to send spam



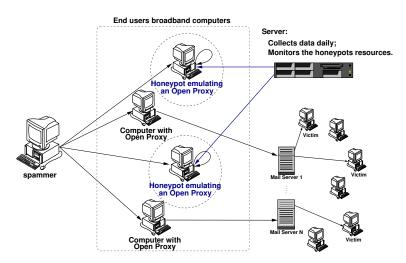
Open Proxy Abuse Scenario







Architecture







Honeypots

OpenBSD as the base OS

- good proactive security features
- pf packet filter: stateful, integrated queueing (ALTQ), port redirect
- logs in libpcap format: allows passive fingerprinting

Honeyd emulating services

- Niels Provos' SMTP and HTTP Proxy emulator (with minor modifications)
- SOCKS 4/5 emulator written by ourselves
- pretends to connect to the final SMTP server destination and starts receiving the emails
- doesn't deliver the emails
- Fools spammers' confirmation attempts



Server

- Collects and stores data from honeypots
 - initiates transfers through ssh connections
 - uses rsync over ssh to copy spam from the honeypots
- Performs status checks in all honeypots
 - daemons, ntp, disk space, load, rsync status
- Web page interface
 - honeypot status
 - emails stats: daily, last 15min
 - MRTG: bandwidth, ports used, emails/min, etc



Statistics







Statistics

period	2006-06-10 to 2007-09-18	
days	466	
emails	524.585.779	
avg. emails/day	1.125.720	
recipients	4.805.521.964	
avg. recpts/email	≈ 9,2	
unique IPs	216.888	
unique ASNs	3006	
unique CCs	165	





Top ASNs sending spam

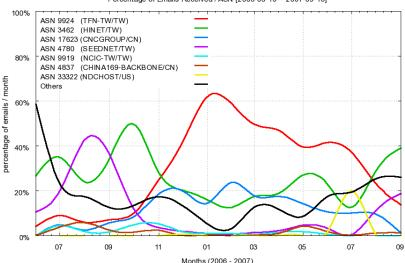
Top 10 emails/ASN:

#	ASN	ASN Name	Emails	%
01	9924	TFN-TW (TW)	170.998.167	32,60
02	3462	HINET (TW)	131.381.486	25,04
03	17623	CNCGROUP (CN)	65.214.192	12,43
04	4780	SEEDNET (TW)	54.430.806	10,38
05	9919	NCIC-TW (TW)	9.186.802	1,75
06	4837	CHINA169 (CN)	9.025.142	1,72
07	33322	NDCHOST (US)	8.359.583	1,59
08	4134	CHINANET (CN)	7.287.251	1,39
09	18429	EXTRALAN (TW)	6.746.124	1,29
10	7271	LOOKAS (CA)	5.599.442	1,07



Top ASNs sending spam (2)

Percentage of Emails Received / ASN [2006-06-10 -- 2007-09-18]







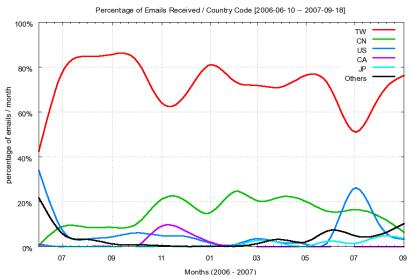
Top CCs sending spam

Top 10 emails/CC:

#	CC	Emails	%
01	TW	385.189.756	73,43
02	CN	82.884.642	15,80
03	US	29.764.293	5,67
04	CA	6.684.667	1,27
05	JP	5.381.192	1,03
06	HK	4.383.999	0,84
07	KR	4.093.365	0,78
08	UA	1.806.210	0,34
09	DE	934.417	0,18
10	BR	863.657	0,16



Top CCs sending spam (2)



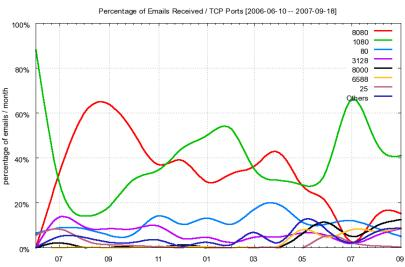
Top TCP ports used

• TCP ports used:

#	TCP Port	protocol	used by	%
01	1080	SOCKS	socks	37,31
02	8080	HTTP	alt http	34,79
03	80	HTTP	http	10,92
04	3128	HTTP	Squid	6,17
05	8000	HTTP	alt http	2,76
06	6588	HTTP	AnalogX	2,29
07	25	SMTP	smtp	1,46
80	4480	HTTP	Proxy+	1.38
09	3127	SOCKS	MyDoom	1,00
10	3382	HTTP	Sobig.f	0,96
11	81	HTTP	alt http	0,96



Top TCP ports used (2)



Months (2006 - 2007)







Request Types

Module	Туре	Requests	%
HTTP	connect to 25/TCP	89,496,969	97.62
	connect to others	106,615	0.12
	get requests	225,802	0.25
	errors	1,847,869	2.01
	total	91,677,255	100.00
SOCKS	connect to 25/TCP	46,776,884	87.31
	connect to others	1,055,081	1.97
	errors	5,741,908	10.72
	total	53,573,873	100.00



Future Work



Future Work

- Comprehensive spam analysis
 - using Data Mining techniques
 - determine patterns in language, embedded URLs, etc
 - phishing and other online crime activities
- Propose best practices to ISPs
 - port 25 management
 - proxy abuse monitoring
- International cooperation



References

This presentation can be found at:

```
http://www.cert.br/docs/presentations/
```

 Computer Emergency Response Team Brazil – CERT.br http://www.cert.br/

NIC.br

```
http://www.nic.br/
```

 Brazilian Internet Steering Comittee – CGI.br http://www.cgi.br/

OpenBSD

```
http://www.openbsd.org/
```

Honeyd

```
http://www.honeyd.org/
```

• Brazilian Honeypots Alliance

```
http://www.honeypots-alliance.org.br/
```



